** **UUR BRREI**I''

24 Arts, Design, Entertainment, Occupa* ons

What is Emsi Data?

Emsi data is a hybrid dataset derived from o cial government sources such as the US Census Bureau, Bureau of

Report Parameters

24 Occupa/ons

27-1013	Fine Ar/sts, Including Painters, Sculptors,
and Illustrators	
27-1011	Art Directors
27-1012	CraR Ar/sts
27-1014	Special E ects Ar/sts and Animators
27-1019	Ar/sts and Related Workers, All Other

1 MSA

Class of Worker

QCEW Employees

The informa/ on in this report pertains to the chosen occupa/ ons and geographical area.



Jobs

Regional Employment Is About Equal to the National Average

Regional Breakdown

Compensa/on

Regional Compensation Is the Same Cost as the Nation

For your occupa/ons, the 2020 median wage in Chicag

Job Pos/ ng Ac/ vity



12,375 Unique Job Postings

The number of unique pos/ ngs for this job from Jan 2021 to Sep 2021.



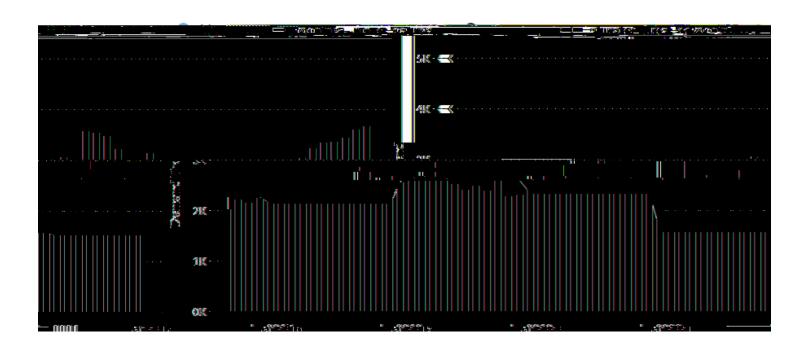
2,095 Employers Competing

All employers in the region who posted for this job from Jan 2021 to Sep 2021.



29 Day Median Duration

Pos/ ng dura/ on is the same as what's typical in the region.



Occupation

Merchandise Displayers and Window Trimmers	1,238	168
Graphic Designers	900	309
Interior Designers	275	63
Producers and Directors	224	133

*A hire is reported by the Quarterly Workforce Indicators when an individual's Social Security Number appears on a company's payroll and was not there the quarter before. Emsi hires are calculated using a combina/ on of Emsi jobs data, informa/ on on separa/ on rates from the Bureau of Labor Sta/ s/ cs (BLS), and industry-based hires data from the Census Bureau.

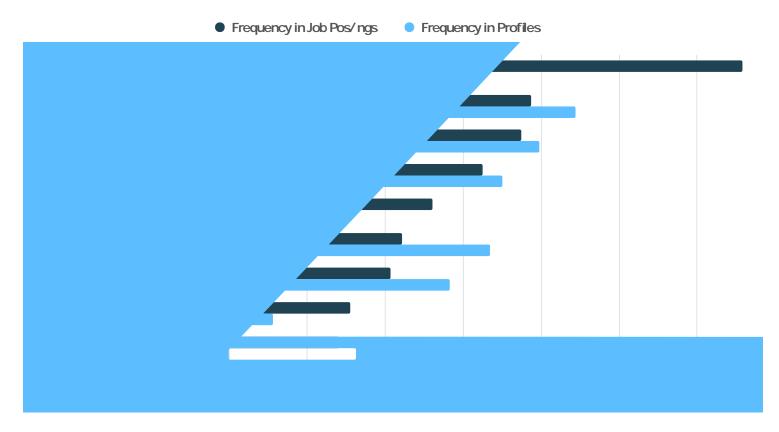
.I Emsi Occupa/ on Overview

Occupation	Avg Monthly Postings (Jan 2021 - Sep 2021)	- Avg Monthly Hires (Jan 2021 Sep 2021)
Art Directors	209	108
Photographers	71	55
Commercial and Industrial Designers	140	31
Special E ects Ar/sts and Animators	49	28
Film and Video Editors	35	38
Floral Designers	11	79
Fashion Designers	9	9
Music Directors and Composers	18	39
Musicians and Singers	13	161
Fine Ar/sts, Including Painters, Sculptors, and Illustrators	16	10
Set and Exhibit Designers	7	15
Sound Engineering Technicians	7	18
CraR Ar/sts	3	5
Actors	5	165
Miscellaneous Entertainers and Performers, Sports and Related Workers	1	14
Ar/sts and Related Workers, All Other	2	3
Dancers	0	23

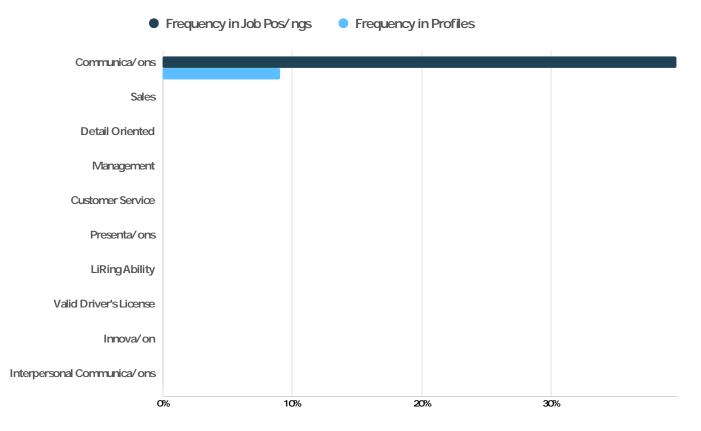
.I Emsi Occupa/ on Overview

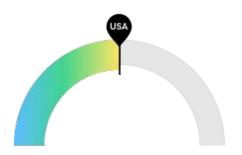
Top Companies	Unique Postings	Top Job Titles	Unique Postings	
The Home Depot	650	Retail Merchandisers	1,367	
SAS Retail Services, Inc.	499	Merchandisers	928	
Advantage Solu/ons, Inc.	350	Graphic Designers	537	
Acosta Sales Co., Inc.	298	Product Designers	308	
Driveline Retail Solu/ons Inc	294	Art Directors	258	
Anderson Merchandisers, LLC	186	Kitchen and Bath Designers	248	
Crossmark Inc	166 💼	Interior Designers	239	
Retail Merchandising Services In	. 106 🔳	Retail Reset Merchandisers	146	
Hallmark Cards, Incorporated	103	Visual Merchandisers	132	
Set and Service Resources, LLC	101	Associate Crea/ve Directors	131	

Top Hard Skills

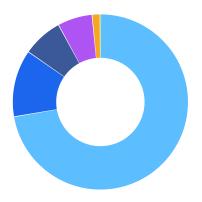


Top Common Skills





Re/ rement risk is about average in Chicago-Naperville-Elgin, IL-IN- Occupation Race/Ethnicity Breakdown



Occupa/onal Programs



92 Programs



.I Emsi Occupa/ on Overview

Top Schools	Completions (2020)
Columbia College Chicago	1,209
DePaul University	993
School of the Art Ins/ tute of Chicago	858
Northwestern University	768
University of Illinois Chicago	283
Loyola University Chicago	277
Northern Illinois University	223
University of Chicago	211
College of DuPage	173
Roosevelt University	159

Appendix A (Occupa/ons)

Code	Description
27-1013	Fine Ar/sts, Including Painters, Sculptors, and Illustrators
27-1011	Art Directors
27-1012	CraR Ar/sts
27-1014	Special E ects Ar/sts and Animators
27-1019	Ar/sts and Related Workers, All Other
27-1021	Commercial and Industrial Designers
27-1022	Fashion Designers
27-1023	Floral Designers
27-1024	Graphic Designers
27-1025	Interior Designers
27-1026	Merchandise Displayers and Window Trimmers
27-1027	Set and Exhibit Designers