

2022 CIRP Freshman Survey

CIRP Construct Reports

First-time, Full-time Freshmen

Dominican University

Comparison group 1: Catholic 4yr Colleges-medium/high selectivity

Comparison group 2: All Catholic 4yr Colleges



2022 CIRP Freshman Survey CIRP Construct Reports

Table of Contents

| 1. CIRP Construct Mean Reports How to Read the CIRP Construct Mean Reports a. Habits of Mind b. Academic Self-Concept c. Social Self-Concept d. Pluralistic Orientation e. Social Agency f. Civic Engagement g. College Reputation Orientation h. Likelihood of College Involvement | H1 1A 1B 1C 1D 1E 1F 1G 1H |
|--|--|
| 2. CIRP Construct Percentage Reports How to Read the CIRP Construct Percentage Reports a. Habits of Mind b. Academic Self-Concept c. Social Self-Concept d. Pluralistic Orientation e. Social Agency f. Civic Engagement g. College Reputation Orientation h. Likelihood of College Involvement | H2 2A 2B 2C 2D 2E 2F 2G 2H |

2022 CIRP Freshman Survey First-time, Full-time Freshmen Academic Self-Concept CIRP Construct Mean Report

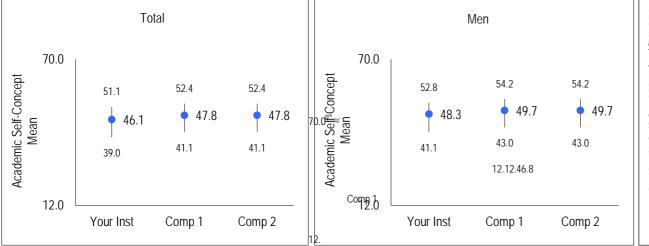
Academic Self-Concept a unified measure of students' beliefs about their abilities and confidence in academic environments.

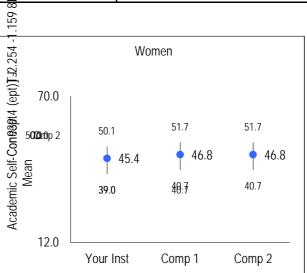
| | | Total | | | ∰en | | | Women | | | Genderqueer* | | |
|----------------------|-----------|--------|--------|-----------|---------------|--------|-----------|--------|--------|-----------|--------------|--------|--|
| Dominican University | Your Inst | Comp 1 | Comp 2 | Your Inst | Cemp 1 | Comp 2 | Your Inst | Comp 1 | Comp 2 | Your Inst | Comp 1 | Comp 2 | |
| Total (n) | 475 | 3,037 | 3,037 | 129 | (4),042 | 1,042 | 330 | 1,957 | 1,957 | 16 | 37 | 37 | |
| Mean | 46.1 | 47.8 | 47.8 | 48.3 | ≦ 49.7 | 49.7 | 45.4 | 46.8 | 46.8 | 42.4 | 44.0 | 44.0 | |
| Standard Deviation | 8.36 | 8.03 | 8.03 | 8.42 | √8.15 | 8.15 | 8.19 | 7.75 | 7.75 | 7.93 | 9.15 | 9.15 | |
| Significance | - | *** | *** | - | 121 | | - | ** | ** | - | | | |
| Effect Size | - | -0.21 | -0.21 | - | <u>~</u> 0.17 | -0.17 | - | -0.19 | -0.19 | - | -0.17 | -0.17 | |
| 25th percentile | 39.0 | 41.1 | 41.1 | 41.1 | 43.0 | 43.0 | 39.0 | 40.7 | 40.7 | 37.3 | 38.0 | 38.0 | |
| 75th percentile | 51.1 | 52.4 | 52.4 | 52.8 | 54.2 | 54.2 | 50.1 | 51.7 | 51.7 | 47.1 | 50.3 | 50.3 | |

deneer

Note: Significance * p<.05, ** p<.01, *** p<.001

* Includes non-binary, genderqueer, gender non-conforming, identity not listed





Survey items and estimation "weights":

Rate yourself on each of the following traits as compared with the average person your age:

- * Academic ability (3.08)
- * Mathematical ability (1.37)
- * Self-confidence (intellectual) (1.24)
- * Drive to achieve (0.91)

Total (n)

Dominican University

Your Inst Comp 1 Comp 2 Your Inst Comp 3 Your Inst Comp 4 Your Inst Comp 4 Your Inst Comp 4 Your Inst Comp 4 Your Inst Comp 5 Your Inst Comp 6 Your Inst Comp 6 Your Inst Comp 6 Your Inst Comp 7 Your Inst Comp 7 Your Inst Comp 7 Your Inst Comp 7 Your Inst Comp 8 Your Inst Comp 9 Your Inst Your I

Dominican University

Your Inst

2022 CIRP Freshman Survey First-time, Full-time Freshmen Civic Engagement CIRP Construct Mean Report

Civic Engagementneasures the extent to which students are motivated and involved in civic, electoral, and political activities.

| | | | | | | | | | | G | enderque | er* |
|--|-----------|--------|--------|-----------|--------|--------|-----------|--------|--------|-----------|----------|--------|
| Dominican University | Your Inst | Comp 1 | Comp 2 | Your Inst | Comp 1 | Comp 2 | Your Inst | Comp 1 | Comp 2 | Your Inst | Comp 1 | Comp 2 |
| Total (n) | 488 | 3,106 | 3,106 | 132 | 1,054 | 1,054 | 340 | 2,014 | 2,014 | 16 | 37 | 37 |
| Mean | 51.0 | 51.1 | 51.1 | 48.3 | 48.9 | 48.9 | 51.9 | 52.1 | 52.1 | 55.0 | 55.6 | 55.6 |
| Standard Deviation | 9.39 | 8.48 | 8.48 | 9.15 | 8.14 | 8.14 | 9.13 | 8.37 | 8.37 | 12.20 | 10.97 | 10.97 |
| Significance | - | | | - | | | - | | | - | | |
| Effect Size | - | -0.01 | -0.01 | - | -0.08 | -0.08 | - | -0.03 | -0.03 | - | -0.06 | -0.06 |
| 25th percentile | 44.6 | 45.1 | 45.1 | 41.6 | 43.2 | 43.2 | 45.8 | 46.4 | 46.4 | 45.1 | 48.0 | 48.0 |
| 75th percentile | 57.3 | 56.6 | 56.6 | 53.6 | 54.2 | 54.2 | 58.2 | 58.1 | 58.1 | 64.6 | 63.0 | 63.0 |
| Note: Significance * p<.05, ** p<.01, *** p<.001 | | | | | | | | | | | | |

Genderqueer*

Survey items and estimation "weights":

In the past year, how often have you:

Indicate the importance to you personally of each of the following:

- * Influencing social values (0.97)
- * Keeping up to date with political affairs (0.86)

^{*} Demonstrated for a cause (e.g., boycott, rally, protest) (1.46)

^{*} Performed volunteer work (0.80)

^{*} Helped raise money for a cause or campaign (1.42)

^{*} Publicly communicated my opinion about a cause (e.g., blog, email, petition) (1.11)

| | Dominican University | Your Inst | Comp 1 | Comp 2 | Your Inst | Comp 1 | Comp 2 | Your Inst | Comp 1 | Comp 2 | Your Inst | Comp 1 | Comp 2 |
|-----------|----------------------|-----------|---------|--------------|-----------------------------|--------|--------|-----------|--------|--------|-----------|--------|--------|
| Total (n) | | 466 | 2,967 | 2,967 | 128 | 1,024 | 1,024 | 324 | 1,908 | 1,908 | 14 | 34 | 34 |
| Mean | | 51.0 | 51 Tw 9 | .942nO4307.7 | 99.9 4 2f53 © | m | p | 1 | | | | | |

| | Dominican University | Your Inst | Comp 1 | Comp 2 | Your Inst | Comp 1 | Comp 2 | Your Inst | Comp 1 | Comp 2 | Your Inst | Comp 1 | Comp 2 |
|--------------------|----------------------|-----------|--------|--------|-----------|--------|--------|-----------|--------|--------|-----------|---|---|
| Total (n) | | 442 | 2,903 | 2,903 | 124 | 1,007 | 1,007 | 305 | 1,863 | 1,863 | 13 | 32 | 32 |
| Mean | | 48.9 | 51.2 | 51.2 | 47.5 | 49.5 | 49.5 | 49.4 | 52.1 | 52.1 | 51.4 | 52.7 | 52.7 |
| Standard Deviation | | 8.03 | 7.90 | 7.90 | 7.94 | 7.93 | 7.93 | 7.98 | 7.75 | 7.75 | 8.87 | P < <td>Cl2ueT85 4 4n (93)TC /P <</td> | Cl2ue T8 5 4 4n (93) T C /P < |

Your Inst Comp 1 Comp 2 Your Inst Comp 1 Comp 2 Your Inst Comp 1 Comp 2 Your Inst Comp 1 Comp 2



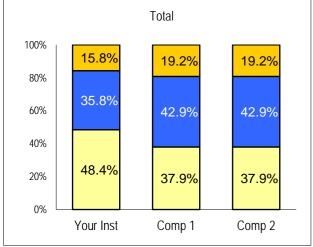
2022 CIRP Freshman Survey First-time, Full-time Freshmen Social Self-Concept CIRP Construct Percentage Report

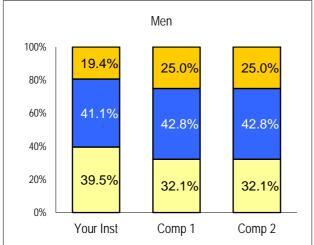
Social Self-Concepils a unified measure of students' beliefs about their abilities and confidence in social situations.

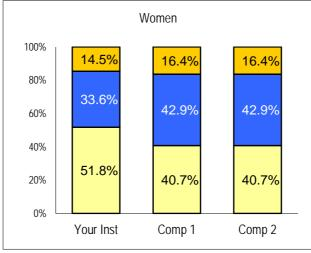
| | Total | | | Men | | | Women | | | Genderqueer* | | |
|--|-----------|--------|--------|-----------|--------|--------|-----------|--------|--------|--------------|--------|--------|
| Dominican University | Your Inst | Comp 1 | Comp 2 | Your Inst | Comp 1 | Comp 2 | Your Inst | Comp 1 | Comp 2 | Your Inst | Comp 1 | Comp 2 |
| Total (n) | 475 | 3,036 | 3,036 | 129 | 1,042 | 1,042 | 330 | 1,956 | 1,956 | 16 | 37 | 37 |
| ☐ High Social Self-Concept | 15.8% | 19.2% | 19.2% | 19.4% | 25.0% | 25.0% | 14.5% | 16.4% | 16.4% | 12.5% | 5.4% | 5.4% |
| Average Social Self-Concept | 35.8% | 42.9% | 42.9% | 41.1% | 42.8% | 42.8% | 33.6% | 42.9% | 42.9% | 37.5% | 40.5% | 40.5% |
| Low Social Self-Concept | 48.4% | 37.9% | 37.9% | 39.5% | 32.1% | 32.1% | 51.8% | 40.7% | 40.7% | 50.0% | 54.1% | 54.1% |
| Significance (based on High score group) | - | | | - | | | - | | | • | | |

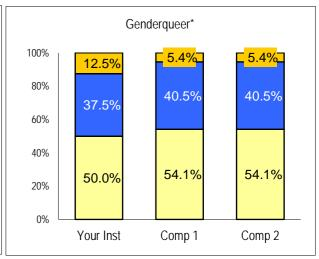
Note: Significance * p<.05, ** p<.01, *** p<.001

* Includes non-binary, genderqueer, gender non-conforming, identity not listed









Survey items and estimation "weights":

Rate yourself on each of the following traits as compared with the average person your age:

- * Self-confidence (social) (1.55)
- * Leadership ability (2.43)
- * Public speaking ability (1.90)

Dominican University



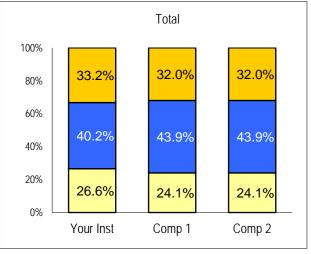
2022 CIRP Freshman Survey First-time, Full-time Freshmen Civic Engagement CIRP Construct Percentage Report

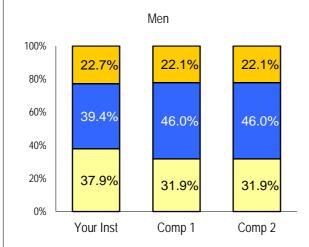
Civic Engagementneasures the extent to which students are motivated and involved in civic, electoral, and political activities.

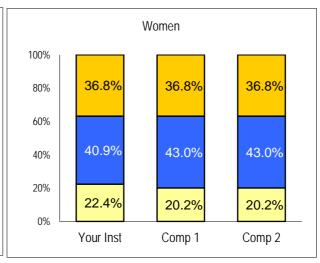
| | Total | | | Men | | | Women | | | Genderqueer* | | |
|--|-----------|--------|--------|-----------|--------|--------|-----------|--------|--------|--------------|--------|--------|
| Dominican University | Your Inst | Comp 1 | Comp 2 | Your Inst | Comp 1 | Comp 2 | Your Inst | Comp 1 | Comp 2 | Your Inst | Comp 1 | Comp 2 |
| Total (n) | 488 | 3,106 | 3,106 | 132 | 1,054 | 1,054 | 340 | 2,014 | 2,014 | 16 | 37 | 37 |
| ☐ High Civic Engagement | 33.2% | 32.0% | 32.0% | 22.7% | 22.1% | 22.1% | 36.8% | 36.8% | 36.8% | 43.8% | 51.4% | 51.4% |
| Average Civic Engagement | 40.2% | 43.9% | 43.9% | 39.4% | 46.0% | 46.0% | 40.9% | 43.0% | 43.0% | 31.3% | 32.4% | 32.4% |
| Low Civic Engagement | 26.6% | 24.1% | 24.1% | 37.9% | 31.9% | 31.9% | 22.4% | 20.2% | 20.2% | 25.0% | 16.2% | 16.2% |
| Significance (based on High score group) | - | | | - | | | - | | | • | | |

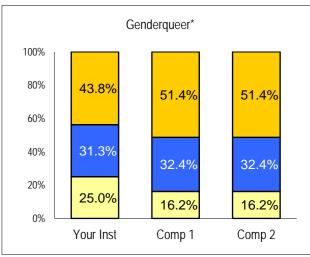
Note: Significance * p<.05, ** p<.01, *** p<.001

^{*} Includes non-binary, genderqueer, gender non-conforming, identity not listed









Survey items and estimation "weights":

In the past year, how often have you:

- * Demonstrated for a cause (e.g., boycott, rally, protest) (1.46)
- * Performed volunteer work (0.80)
- * Helped raise money for a cause or campaign (1.42)
- * Publicly communicated my opinion about a cause (e.g., blog, email, petition) (1.11)

Indicate the importance to you personally of each of the following

- * Influencing social values (0.97)
- * Keeping up to date with political affairs (0.86)

Your Inst Comp 1 Comp 2 Your Inst Comp 1 Comp 2 Your Inst Comp 1 Comp 2 Your Inst Comp 1 Comp 2